Theoretical and numerical study of the phase diagram of patchy colloids: Ordered and disordered patch arrangements

Emanuela Bianchi, ¹ Piero Tartaglia, ¹ Emanuela Zaccarelli, ² and Francesco Sciortino^{2,a)} ¹ Dipartimento di Fisica and INFM-CRS-SMC, Università di Roma La Sapienza, Piazzale A. Moro 2, 00185 Roma, Italy

(Received 6 December 2007; accepted 5 February 2008; published online 10 April 2008)

We report theoretical and numerical evaluations of the phase diagram for a model of patchy particles. Specifically, we study hard spheres whose surface is decorated by a small number f of identical sites ("sticky spots") interacting via a short-ranged square-well attraction. We theoretically evaluate, solving the Wertheim theory, the location of the critical point and the gas-liquid coexistence line for several values of f and compare them to the results of Gibbs and grand canonical Monte Carlo simulations. We study both ordered and disordered arrangements of the sites on the hard-sphere surface and confirm that patchiness has a strong effect on the phase diagram: the gas-liquid coexistence region in the temperature-density plane is significantly reduced as f decreases. We also theoretically evaluate the locus of specific heat maxima and the percolation line. © 2008 American Institute of Physics. [DOI: 10.1063/1.2888997]

I. INTRODUCTION

Patchy particles are particles interacting via a limited number of directional interactions. The anisotropy of the interaction leads to collective behaviors different from those of simple liquids. Gelation, ^{1–5} gas-liquid phase separation, ^{6,7} crystallization, ^{8–10} and clustering are strongly affected by patchiness. ^{11–15} Recently, a new generation of colloidal particles with chemically or physically patterned surfaces has been designed and synthesized in the attempt to provide valence to colloids. 11,16–20 This relevant synthesis effort aims to generate superatoms—atoms at the nano- and microscopic level-in order to reproduce and extend the atomic and molecular behavior on larger length scale. It also offers the possibility to export the supramolecular chemistry ideas 21-23 to new colloidal materials, opening the new field of supraparticle colloidal physics. Thus, a general effort to develop a deeper understanding of self-assembly and to construct a more unified theoretical underpinning for this technologically and scientifically important field is crucial. The outcome of this effort may also have an impact in our understanding of the phase behavior of protein solutions due to their intrinsic patchy character. 24-27

Our recent work⁷ has shown that the Wertheim theory^{28,29} describes rather well the critical properties of particles decorated on their surface by a predefined number of attractive sites. The Wertheim theory is a thermodynamic perturbation theory introduced to describe association under the hypothesis of a single-bond per patch, which means that an attractive site on a particle cannot bind simultaneously to two (or more) sites on another particle. The single-bond per patch condition can be naturally implemented in colloids by choosing an appropriate small ratio between the range of the

In previous works, we have shown^{6,7,38} that for patchy colloidal particles with a small number of sticky sites, the critical point of the gas-liquid phase separation moves toward small packing fraction (ϕ) and temperature (T) with decreasing the number of patches. According to this study, liquid phases of vanishing density can be generated once a small fraction of polyfunctional particles is added to a system of bifunctional ones. Indeed, the study of binary mixtures of patchy particles with different functionalities allows one to explore also the range of noninteger valence down to 2. This means that with the new generation of nonspherical sticky colloids, ^{16,19} it should be possible to realize "empty liquids," i.e., states with an arbitrarily small occupied packing fraction at temperature lower than the liquid-gas critical temperature. The shift with valence of the critical point, both in density and temperature, leads to substantial changes in phase behavior with branching: the reduction of the number of bonded nearest neighbors is accompanied by an enlargement of the region of stability of the liquid phase in the (T, ϕ) plane. This fact could favor the establishment, at low T and at small ϕ , of homogeneous disordered materials, i.e., equilibrium disordered states in which particles are interconnected in a persistent network. At such low T, the bond life-

^{2, 00185} Roma, Italy ²Dipartimento di Fisica and INFM-CRS-SOFT, Università di Roma La Sapienza, Piazzale A. Moro 2, 00185 Roma, Italy

attractive patches and the particle size. The single-bonding condition results also from DNA complementarity^{30,31} as well as from complementary "lock-and-key" interactions associated with biological specificity.^{32,33} These types of interactions provide a versatile way of controlling interparticle binding. An extension of the Wertheim thermodynamic perturbation theory to interpret and/or to predict the behavior of a wide range of substances with potential industrial applications is provided by the statistical associating fluid theory^{34,35} and by its developments.^{36,37} Approaches extending integral equation theories to models of patchy particles have also been attempted.^{71–73}

a) Electronic mail: francesco.sciortino@phys.uniromal.it.

time will become comparable to the experimental observation time. Under these conditions, it should be possible to approach dynamical arrested states continuously from equilibrium and to generate a state of matter as close as possible to an ideal gel.^{3,5}

In this article, we extend the preliminary study in Ref. 7 reporting a Monte Carlo investigation of the *f* dependence of the critical point location for a model with a disordered arrangement of patches. The present study confirms the trend discussed in Ref. 7 for the corresponding ordered case. To evaluate the role of the valence on the coexistence region, we also numerically investigate the shape of the gas-liquid binodal line for the ordered case and compare it with the theoretical predictions based on the Wertheim theory. Finally, we analytically calculate several equilibrium properties, such as the energy per particle, the specific heat, the extent of polymerization, and the percolation line, to get insights on their *f* dependence.

We find that the reduction of valence is accompanied by a significant shift of the coexistence curve toward low temperature and density. The percolation line is always found to lie above the critical point, merging with the gas-liquid spinodal at low density ρ . The liquid state is thus always characterized by an infinite spanning network. This confirms the possibility of observing, for large attraction strengths, dynamical arrested states driven by bonding (as opposed to packing) in single phase conditions, i.e., homogenous arrested states at low density.

We also provide in Appendix A a physical insight of the Wertheim theory by showing that the theoretical expression for the free energy in Refs. 28 and 29 is formally equivalent to the free energy of a system of noninteracting clusters distributed according to the Flory–Stockmayer cluster size distribution.³⁹

II. THE MODEL

We focus on a system of particles modeled as hard spheres of diameter σ (our unit of length), whose surface is decorated by f bonding sites at fixed locations. Sites on different particles interact via a square-well potential. The interaction V(1,2) between particles 1 and 2 is

$$V(1,2) = V_{\text{HS}}(\mathbf{r}_{12}) + \sum_{i=1}^{f} \sum_{j=1}^{f} V_{\text{SW}}(\mathbf{r}_{12}^{ij}), \tag{1}$$

where the individual sites are denoted by i and j, $V_{\rm HS}$ is the hard-sphere potential, $V_{\rm SW}(x)$ is a square-well interaction (of depth $-u_0$ for $x \le \delta,0$ otherwise), and ${\bf r}_{12}$ and ${\bf r}_{12}^{ij}$ are, respectively, the vectors joining the particle-particle and the sitesite (on different particles) centers. Geometric considerations for a three touching sphere configuration show that the choice $\delta = 0.5(\sqrt{5-2\sqrt{3}}-1)\sigma \approx 0.119\sigma$ guarantees that each site is engaged at most in one bond. Hence, with this choice of δ , each particle can form only up to f bonds. We note that in this model, bonding is properly defined: two particles are bonded when their pair interaction energy is $-u_0$. Distances are measured in units of σ . Temperature is measured in units of the potential depth (i.e., Boltzmann constant $k_B=1$).

We study two different arrangements of the f sites on the particle surface. In the first case, sites are arranged in a regular structure (see Fig. 1 of Ref. 7). In the second case, the distribution of the sites is random and different for each particle. In this latter case, the only constraint on the site position is formulated on the basis of a minimum distance d_{\min} criterion between different sites on the same particle: the choice of d_{\min} aims to minimize the possibility of double bonding between the same pair of particles as well as the shading of a bonding site by the presence of a nearby bonded site. We choose $d_{\min} = 0.4$.

III. THE THEORY

The first-order thermodynamic perturbation Wertheim theory 28,29,40 provides an expression for the free energy of particles with a number f of attractive sticky sites on their surface, independently of the specific geometric arrangement of the sites. The theory assumes that all sites have the same probability of forming bonds and that the correlation between adjacent sites is missing.

The Helmholtz free energy of the system is written as a sum of the hard-sphere reference free energy $F^{\rm HS}$ plus a bond contribution $F^{\rm bond}$. The Helmholtz free energy due to bonding derives from a summation over certain classes of relevant graphs in the Mayer expansion. In the sum, closed loops graphs are neglected. The fundamental assumption of the Wertheim theory is that the conditions of steric incompatibilities are satisfied: (i) no site can be engaged in more than one bond and (ii) no pair of particles can be double bonded. These steric incompatibilities are satisfied in both our models, thanks to (i) the small δ chosen for the short-ranged square-well attraction and to (ii) the location of the sticky sites on the hard-sphere particles surface. In the formulation of Ref. 34, the bond free energy density of a system of f-functional particles is

$$\frac{\beta F^{\text{bond}}}{V} = \rho \ln(1 - p_b)^f + \frac{1}{2}\rho f p_b, \tag{2}$$

where $\beta = 1/k_BT$, $\rho = N/V$ is the particle number density, and p_b is the bond probability. Since we assume equal reactivity for all sites, the bonding process can be seen as a chemical reaction between two unsaturated sites in equilibrium with a pair of bonded sites. In this respect, one can write

$$\frac{p_b}{(1-p_b)^2} = \rho e^{-\beta \mathcal{F}_b} \sigma^3,\tag{3}$$

where \mathcal{F}_b is the site-site bond free energy, i.e., the free energy difference between the bonded and the unbonded states.

The Wertheim theory predicts an expression for \mathcal{F}_b in terms of the liquid state correlation functions and spherically averaged Mayer functions. More precisely,

$$\sigma^3 e^{-\beta \mathcal{F}_b} = f\Delta, \tag{4}$$

where Δ refers to a single site-site interaction (since all bonding sites are identical) and it is defined as

$$\Delta = 4\pi \int_{\sigma}^{\sigma + \delta} g_{\rm HS}(r_{12}) \langle f(12) \rangle_{\omega_1, \omega_2} r_{12}^2 dr_{12}. \tag{5}$$

Here, $g_{\rm HS}(r_{12})$ is the reference hard-sphere fluid pair correlation function, the site-site Mayer function is $\langle f(12)\rangle = \exp[-V_{\rm SW}(\mathbf{r}_{12}^{ij})/k_BT]-1$, and $\langle f(12)\rangle_{\omega_1,\omega_2}$ represents an angle-average over all orientations of particles 1 and 2 at fixed relative distance r_{12} . Since the Wertheim theory is insensitive to the location of the attractive sites, the number of interacting sites on each particle is encoded only in the factor f before Δ in Eq. (4). For a site-site square-well interaction, the Mayer function can be calculated as

$$\langle f(12)\rangle_{\omega_1,\omega_2} = [\exp(\beta u_0) - 1]S(r), \tag{6}$$

where S(r) is the fraction of solid angle available to bonding when two particles are located at relative center-to-center distance r ($r \equiv r_{12}$), i.e.,

$$S(r) = \frac{(\delta + \sigma - r)^2 (2\delta - \sigma + r)}{6\sigma^2 r}.$$
 (7)

The evaluation of Δ requires only an expression for $g_{\rm HS}(r)$ in the range where bonding occurs ($\sigma < r < \sigma + \delta$). We use the linear approximation⁴²

$$g_{\rm HS}(r) = \frac{1 - 0.5\phi}{(1 - \phi)^3} - \frac{9}{2} \frac{\phi(1 + \phi)}{(1 - \phi)^3} \left[\frac{r - \sigma}{\sigma} \right]$$
 (8)

(where $\phi = (\pi/6)\sigma^3\rho$), which provides the correct Carnahan–Starling⁴³ value at contact. This gives

$$\Delta = \frac{V_b(e^{\beta u_0} - 1)}{(1 - \phi)^3} \left[1 - \frac{5}{2} \frac{(3\sigma^2 + 8\delta\sigma + 3\delta^2)}{\sigma(15\sigma + 4\delta)} \phi - \frac{3}{2} \frac{(12\delta\sigma + 5\delta^2)}{\sigma(15\sigma + 4\delta)} \phi^2 \right], \tag{9}$$

where we have defined the spherically averaged bonding volume $V_b \equiv 4\pi \int_{\sigma}^{\sigma+\delta} S(r) r^2 dr = \pi \delta^4 (15\sigma + 4\delta)/30\sigma^2$. We note that the above expression of Δ simplifies in the low density limit. Indeed, when $\rho \rightarrow 0$, the hard-sphere pair correlation function tends to the ideal gas limit value $g_{\rm HS}(r) \approx 1$. In this limit, Δ does not depend on ρ , i.e., $\Delta = V_b(e^{\beta u_0} - 1)$. We note that bonding takes approximatively place when $\exp(\beta u_0) \gg 1$. Indeed, bond formation arises from a balance between the energetic gain of forming a bond $(\Delta U_b = -u_0)$ and an entropy loss (ΔS_b) , which is expressed in the theory as logarithm of the ratio between V_b and the volume per bonding site, V/(fN). Since $V_b \ll V/(fN)$, bonding becomes relevant when $\beta u_0 \gg 1$. In the following, we will thus approximate $(e^{\beta u_0} - 1)$ with $e^{\beta u_0}$ to simplify the theoretical expressions.

Once the free energy is known, it is possible to derive various equilibrium properties of the system through thermodynamic relations. We find expressions for the energy per particle, the specific heat maxima, the extent of polymerization, and the pressure of the system in terms of p_b , which is a function of T and ρ from Eq. (3). The potential energy per particle E/N is given by

$$\frac{E}{N} = \frac{\partial(\beta F^{\text{bond}}/N)}{\partial\beta} = -\frac{1}{2}fu_0 p_b, \tag{10}$$

i.e., it is exactly the fraction of bond times $-u_0f/2$. The constant volume specific heat C_V can be calculated as

$$C_V = \frac{\partial (E/N)}{\partial T} = \frac{1}{2} f \frac{u_0^2}{T^2} \frac{p_b (1 - p_b)}{1 + p_b}.$$
 (11)

At each ρ , the specific heat has a maximum (whose amplitude increases with f) at finite T, which defines a line of specific heat extrema in the (T,ρ) plane. The $C_V^{\rm max}$ line can be used as an estimate of the polymerization transition line. ^{45–50}

In the characterization of the self-assembly of particles, experimentalists often consider a quantity called extent of polymerization $\Phi(t)$, which is normally measured by spectroscopy: Φ is defined as the fraction of particles bonded in clusters. This quantity plays the role of order parameter in the polymerization transition: it changes continuously from the value of 0 at high T, when all particles are in the monomeric state, to the value of 1 at low T, when particles are bonded in clusters. This crossover becomes sharper and sharper upon decreasing ρ . Since the monomer density is simply obtained by the observation that all of the sticky spots on each particle must be unbonded, i.e., $\rho_1 = \rho(1-p_b)^f$, the extent of polymerization is given by

$$\Phi = \frac{\rho - \rho_1}{\rho} = 1 - (1 - p_b)^f. \tag{12}$$

As a function of p_b , the branched polymerization transition becomes sharper and sharper upon increasing the functionality of the system.

The pressure P of the system can be evaluated by deriving, respect to the volume, the Wertheim free energy, i.e., $\beta P = -(\partial \beta F/\partial V)_T$. Thus, the bonding contribution to P is

$$\frac{\beta P^{\text{bond}}}{\rho} = \rho f \left[\frac{1}{2} - \frac{1}{1 - p_b} \right] \frac{\partial p_b}{\partial \rho}. \tag{13}$$

In the low ρ limit $[g_{\rm HS}(r)\approx 1]$, it is possible to neglect the ρ dependence of Δ and $\beta P^{\rm bond}/\rho$ becomes equal to $-\frac{1}{2}fp_b$. Appendix A provides a physical understanding of this expression. The hard-sphere contribution to the pressure can be evaluated via the Carnahan–Starling equation of state⁴³

$$\frac{\beta P^{\text{HS}}}{\rho} = \frac{(1 + \phi + \phi^2 - \phi^3)}{(1 - \phi)^3}.$$
 (14)

From the resulting V and T dependence of P, it is possible to evaluate the liquid-gas coexistence region in the phase diagram, by solving the following set of equations:

$$T_o = T_l \equiv T^*$$
,

$$P_{g} = P_{l} \equiv P^{*}, \tag{15}$$

$$\int_{V_l}^{V_g} [P(V,T^*) - P^*] dV = 0,$$

where T_g , P_g , V_g , and T_l , P_l , V_l are the temperature, the pressure, and the volume of the two coexisting phases, re-

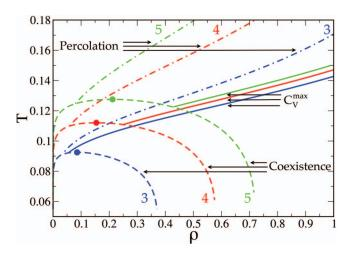


FIG. 1. (Color) Theoretical predictions for the phase diagram of patchy systems on varying the particle's functionality from f=3 to 5. Coexistence curves and C_V^{max} lines are evaluated according to the Wertheim theory, respectively, from Eq. (15) and by finding the zeroes of the temperature derivative of Eq. (11), i.e., $(\partial C_V/\partial T)_V$ =0. Percolation lines are evaluated according to the Flory–Stockmayer theory as the locus of points in the (T, ρ) plane such that $p_b(T, \rho) = p_b^p$ [see Eq. (17)].

spectively. The third equation corresponds to the Maxwell construction.

The main assumption of the Wertheim theory is that molecule (or particles) cluster in open structures without closed bond loops. The hypothesis of the absence of closed bonding loops is also at the heart of the Flory–Stockmayer theory, developed to model aggregation in chemical gelation. The Flory–Stockmayer theory provides expressions for the number density of clusters of n particles ρ_n as a function of the bond probability (the extent of the reaction in the Flory–Stockmayer language). For functionality f

$$\rho_n = \rho (1 - p_b)^f [p_b (1 - p_b)^{f-2}]^{n-1} \omega_n,$$

$$\omega_n = \frac{f(fn - n)!}{(fn - 2n + 2)! n!},$$
(16)

where $\rho \equiv \sum_n n \rho_n = N/V$ is the total number density. In Appendix A, we show that the Wertheim free–energy of Eq. (2) is equivalent to the free energy of a system of noninteracting clusters distributed according to Eq. (16). Here, we make use of the Flory–Stockmayer theory for providing an expression to be used in conjunction with the bond probability derived using the Wertheim theory to evaluate the location in the (T, ρ) plane of the percolation line (see also Ref. 74). The bond probability at percolation p_p^p is

$$p_b^p = \frac{1}{f - 1}. (17)$$

Figure 1 shows the resulting phase diagram evaluated according to the Wertheim theory for three different values of f. More specifically, it shows the relative location of the phase coexistence line, the percolation, and the maxima of specific heat line. According to the Wertheim theory, the coexistence region becomes wider on increasing f. For the case f=5, at low T the gas coexists with a liquid with number density $\rho \approx 0.8$, a value significantly smaller than the one

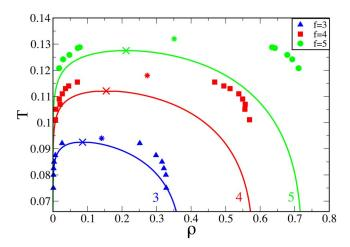


FIG. 2. (Color online) Gas-liquid coexistence regions in the (T, ρ) plane on varying f from 3 to 5. Points are GEMC numerical results for the model in which the sticky sites are geometrically arranged on the particles surface. Solid lines are Wertheim theoretical predictions for the coexistence curves obtained from Eq. (15). The numerical (stars) and theoretical (crosses) critical points from Ref. 7 are reported to help visualizing the critical behavior.

commonly observed for particles interacting via spherical potentials. The percolation line merges into the coexistence curve on the left of the critical point, confirming that a spanning cluster of bond is a prerequisite for the development of a critical phenomena. 51 For the shown f values, the locus of C_V^{max} is located below the corresponding percolation line, in agreement also with the recent findings for a spherical model with $f=4.5^{52}$ However, in the limit where $f\rightarrow 2$, realized via a mixture of f=2 and f=3 particles with average functionality 2.055, 38 the percolation line lies below the C_V^{max} line. The intersection of the C_V^{max} line with the coexistence curve progressively moves from the left to the right of the critical point on increasing f. Already for f=5, the density at which the C_V^{max} line meets the coexistence line is more than twice the critical density. While it is not reasonable to extend the Wertheim theory to large f values, it is tempting to speculate that, on further increasing f, the intersection point will keep on moving to larger densities so that in the spherical limit case (with analogous range of interaction) the entire C_V^{max} line lies in a physically inaccessible region (due to packingdriven kinetic arrest).

IV. MONTE CARLO SIMULATION

We perform simulations of the first model discussed in Sec. II (in which the sticky spots location is regular) with the aim of evaluating the gas-liquid coexistence lines. We aim to provide a definitive proof that reducing valence generates a region of thermodynamic stability of the liquid phase down to vanishing temperatures in a wide range of densities. Previous studies of the same models were indeed focused only on the location of the critical point. We perform Gibbs ensemble Monte Carlo (GEMC) simulations in order to evaluate the phase coexistence region of one component systems with functionality f. The GEMC method allows us to study coexistence in the region where the gas-liquid free energy barrier is sufficiently high to avoid crossing between the two phases. We simulate for about 5×10^6 MC steps, where a

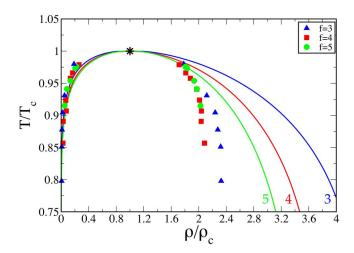


FIG. 3. (Color online) Gas-liquid coexistence curves in terms of the reduced temperature T/T_c and the reduced density ρ/ρ_c for systems with f=3,4,5 sticky sites. Points are GEMC results for the geometric arrangements of the patches while solid lines are the Wertheim theoretical predictions.

MC step is defined as $N_{\Delta} = 10^5$ attempts to translate and rotate a randomly chosen particle, $N_N = 10^3$ attempts to swap a particle between the gas and the liquid boxes and $N_V = 100$ attempts to modify the volumes. A translational/rotational move is defined as a displacement in each direction of a random quantity distributed uniformly between $\pm 0.05\sigma$ and a rotation around a random axis of random angle distributed uniformly between ± 0.1 radiant. The choice of such a large ratio between translation/rotation and swap attempts, $N_{\Delta}/N_N = 100$, is dictated by the necessity of ensuring a proper equilibration. In the case of particles with short-ranged and highly directional interactions, this choice is relevant since the probability of inserting a particle with the correct orientation and position for bonding is significantly reduced as compared to the case of spherical interactions.

We also study the model in which the sticky spots are nonregularly distributed on the surface (see Sec. II). In particular, we focus on the location of the critical point since the values of critical temperature and density for the corresponding ordered arrangement have already been studied. To assess the effect of the randomness on the location of the critical point, we perform standard grand canonical MC (GCMC) simulations. In this ensemble, the chemical potential μ , the temperature T, and the volume V are fixed. MC moves include the insertion and deletion of particles as well as par-

ticle translation and rotations. Translational and rotational moves are identical to the one described above for GEMC. In each particle insertion move, a particle with a different realization of the location of the spots is placed in the box. GCMC simulations are extremely helpful in the study of the behavior of the system close to the critical point, since they allow for a correct exploration of the large range of densities experienced by systems in the vicinity of a critical point. To locate the critical point, we perform simulations at fixed T, μ , and V, and we tune T and μ until the simulated system shows ample density fluctuations, signaling the proximity to the critical point. Once a reasonable guess of the critical point in the (T, μ) plane is reached, we start at least eight independent GCMC simulations to improve the statistics of the fluctuations in the number of particles N in the box and of the potential energy E. The location of the critical point is performed through a fitting procedure associated to histogram reweighting⁵⁴ and a comparison of the fluctuation distribution of the ordering operator \mathcal{M} at the critical point with the universal distribution characterizing the Ising class. 55 The ordering operator \mathcal{M} of the gas-liquid transition is a linear combination $\mathcal{M} \sim \rho + su$, where ρ is the number density, u is the energy density of the system, and s is the field mixing parameter. Exactly at the critical point, fluctuations of $\mathcal M$ are found to follow the Ising model universal distribution.⁵⁵

V. NUMERICAL RESULTS AND COMPARISON WITH WERTHEIM PREDICTIONS

We first focus on the effect of patchiness on the phase coexistence region when the particle's functionality f is small. Figure 2 shows the numerical phase coexistence curves for systems with a number f=3,4,5 of attractive sites geometrically distributed on the particle surface. The figure clearly shows a strong reduction of the phase separation region, i.e., an extention of the region of stability of the liquid phase on decreasing f. Similar behavior is shown by the Wertheim predictions, despite the agreement gets worse on increasing f. Hence, both theory and simulations confirm^{6,7} that the existence of a region of densities which is not affected by phase separation is a characteristic of patchy interacting particles systems. The reduction of the valence is thus crucial for suppressing the low temperature ubiquitous process of separation in a dense and dilute solution of particles always observed with spherical potentials.

TABLE I. Values of the relevant parameters at the critical point for the geometric (Ref. 7) (f=3,4,5) and random (f=4,5,6) cases: T_c is the critical temperature, ρ_c is the density of the critical point, μ_c is the critical chemical potential, s is the field mixing parameter, and L indicates the largest studied box size. B_2^c/B_2^{HS} is the value of the reduced second virial coefficient at the critical point.

f	T_c	$ ho_c$	μ_c	S	L	$B_2^c/B_2^{ m HS}$
3 geometric	0.094	0.141	-0.471	0.46	9	-28.772
4 geometric	0.118	0.273	-0.418	0.08	7	-5.080
5 geometric	0.132	0.351	-0.410	0	7	-2.866
4 random	0.102	0.208	-0.531	0.46	8	-21.978
5 random	0.118	0.258	-0.500	0.25	8	-8.500
6 random	0.133	0.310	-0.482	0.22	7	-4.258

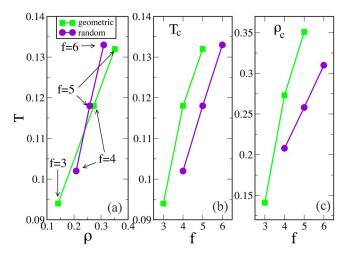


FIG. 4. (Color online) Comparison between numerical results for patchy particles with different number of sticky spots per particle in a geometric (squares) and random (circles) arrangement. Panel (a) shows the location of the points in the (T,ρ) plane. Panels (b) and (c) compare, respectively, the f dependence for T_c and ρ_c . Data for the ordered case are reproduced from Ref. 7

Figure 2 also suggests that the small functionality of the particles makes it possible to observe chains and clusters in long-lived thermodynamic equilibrium. In other words, patchiness offers a way of sampling equilibrium homogeneous states in a large region of intermediate and small densities, where packing is not any longer the leading driving force controlling the structure of the system. The shrinking of the unstable region explains why particles interacting via a limited number of functional groups tend to form, at low temperature, open homogeneous structures, which are stabilized by an extended network of long-lived bonds.

To assess if the shape of the coexistence curve does depend on f, we show in Fig. 3 the same data of Fig. 2 represented as a function of reduced variables, T/T_c and ρ/ρ_c . While the Wertheim theory predicts a scaled width of the gas-liquid coexistence that shrinks with f, numerical data show that, far from the critical point, the curve for f=3 appears to be significantly wider than the one for f=4 and 5. Instead, close to the critical point, the shape in reduced units appears to be rather insensitive on f (in agreement with previous findings²⁶).

Next, we focus on the differences between a geometric and a random distribution of the patches and, in particular, on the f dependence of ρ_c and T_c in the two different cases. In the disordered case, we vary f from 4 to 6. The results of the GCMC simulations are reported in Table I, together with the corresponding quantities previously calculated for the geometric case. The results for the critical point location in the two models are also graphically illustrated in Fig. 4. The same trend with f is shown by both models.

It is interesting to observe that keeping f constant, T_c and ρ_c both decrease on moving from the geometric to the random arrangement of the sticky sites. This decrease suggests that the propagation of the connectivity is less efficient in the random patches case, speaking for (i) a waste of bond formation possibilities and/or (ii) a failure in the development of long range paths of bonds. Concerning point (i), we note

TABLE II. Critical values of the temperature and density for $3 \le f \le 6$ evaluated through the Wertheim theory. We also report the corresponding values of the reduced second virial coefficient.

f	T_c	$ ho_c$	$B_2^c/B_2^{ m HS}$
3 theory	0.0925	0.086	-34.378
4 theory	0.1121	0.154	-8.498
5 theory	0.1275	0.212	-4.052
6 theory	0.1411	0.261	-2.414

that a random distribution of patches on the particle surface may introduce correlation in the formation of adjacent bonds. Indeed, the presence of a bonded interaction may induce a screening effect (and, hence, a decrease in the probability of forming bonds) on sites closeby located due to excluded volume interactions. Concerning (ii), we note that a random distribution of sites may also favor the formation of closed loops of bonds due to a increase in the number of angular possibilities which satisfy short ring structures, which are known to suppress the critical phenomena. These observation can also explain why the Wertheim theory predictions (which are based on the assumption of both independent bonds and the absence of ring structures) are closer to the geometric case model (see Table II).

We note that Tables I and II also report the reduced values of the second virial coefficient at the critical point B_2^c/B_2^{HS} . The analytical expression of B_2/B_2^{HS} is as follows:

$$\frac{B_2}{B_2^{\text{HS}}} = 1 - f^2 \frac{3}{4\pi} (e^{\beta u_0} - 1) \frac{V_b}{\sigma^3},\tag{18}$$

where $B_2^{\text{HS}} = 2\pi\sigma^3/3$ is the hard-sphere virial coefficient.

We also evaluate the bond probability at the critical point p_b^c on varing f in both the geometric and random patches models and we compare (see Table III) the two sets of values with the Wertheim theoretical predictions. As previously observed, the Wertheim predictions are closer to the regular case, even if the theory is insensitive to the patches distribution on the particles surface. We also note that the critical bond probabilities in the geometric model are comparable with the ones recently calculated in Ref. 57 for particles with the same bonding geometry interacting via the Kern–Frenkel potential. On the other hand, p_b^c for the random model is significantly larger than for the ordered case, supporting our scenario of a less efficient propagation of connectivity in the random case as compared to the geometric one.

Finally, we report in Fig. 5 the critical fluctuations distributions $P(\mathcal{M})$ of the order parameter \mathcal{M} in both the geo-

TABLE III. Critical values of the bond probability p_b for f varying from 3 to 6. Theoretical values are obtained solving Eq. (3) at the critical point, while numerical ones are obtained as the ratio between the potential energy at the critical point and the energy of the fully bonded system.

f	p_b^c theory	p_b^c geometric	p_b^c random	
3	0.633	0.728		
4	0.488	0.640	0.737	
5	0.417	0.577	0.615	
6	0.360		0.539	

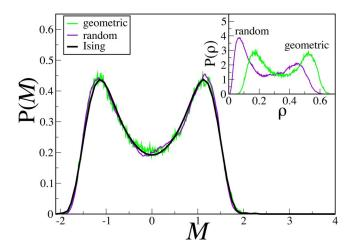


FIG. 5. (Color online) Comparison between the critical fluctuations distributions of $\mathcal{M} \sim \rho + su$ in both the geometric and random cases with f=5. The calculated $P(\mathcal{M})$ are compared to the expected distributions (full line) for systems at the critical point belonging to the Ising universality class (Ref. 55). The inset shows the comparison between the corresponding density fluctuations distributions $P(\rho)$ in the two cases.

metric and random patches models with f=5. The calculated distributions are compared to the expected fluctuations at the critical point for systems in the Ising universality class. The comparison provides evidence that the transition belongs to the Ising universality class in both studied cases. This is true for each studied value of f. The inset of Fig. 5 shows the corresponding density fluctuations distributions $P(\rho)$ at the estimated T_c and critical chemical potential μ_c . The distribution becomes more asymmetric on decreasing ρ_c , signaling an increasing role of the mixing field s (see also Table I). This means that at equal f the density fluctuation distributions are more asymmetric in the random case rather than in the geometric one.

VI. DISCUSSION AND CONCLUSIONS

In this article we study the f dependence of the critical behavior in two different patchy models of f-functional particles. In both models, the patchy particles are hard-spheres decorated on their surface by a small number of identical sticky sites, interacting via a short-ranged square-well attraction. The difference between the two studied models is the arrangement of the attractive sites on the particles surface. In the first case, sites are arranged on a regular structure (see Fig. 1 of Ref. 7) in the same geometry of recently synthesized patchy colloidal particles. In the second case, the distribution of the sites is random and different for each particle.

We compare numerical results and predictions of the thermodynamic perturbation theory developed by Wertheim. This theory assumes the condition of single-bond per patch and neglects the possibility of forming loops of bonded particles. As previously suggested in Ref. 35, the free energy expression provided by the Wertheim theory can be interpreted as the free energy of noninteracting clusters. We show in Appendix A that the corresponding cluster size distribution is the one provided by Flory and Stockmayer in their seminal work on chemical gelation. ^{39,59} In this respect,

our study provides an effective expression for describing the density and temperature dependencies of the free energy in self-assembly of branched structures and networks. The theory of equilibrium association for systems that form branched structures is receiving particular attention in the last years, ^{38,49,56,60–62} since these systems are found in many technological and biomedical applications, as well as in many biological processes. Thus, it is crucial to provide a general approach for describing the thermodynamics of the branched polymer self-assembly over the whole range of temperatures, extending to branched system the work developed in the last decades for the case of self-assembling chains and wormlike micelles. ^{48,63,64}.

We explicitly solve the Wertheim theory for the chosen site-site interaction and we evaluate lines of specific heat maxima (a signature of the presence of a specific bonding process) and the gas-liquid coexistence lines for $3 \le f \le 5$. Thanks to the mapping between the Wertheim theory and the Flory-Stockmayer approach, we also provide expressions for the dependence on f of the percolation line. We find that, for all studied f, the percolation line merges into the phase separation curve on the left hand side of the critical point, while the intersection between the C_V^{max} line and the coexistence curve moves from the left to the right of the critical point on increasing f. Even if the Wertheim basic assumptions cannot be extended to high valence cases, we speculate that on further increasing f the intersection between coexistence and C_V^{max} line will further shift to larger densities. In this respect, the absence of a C_V maximum in the spherical case could be due to the fact that the entire C_V^{max} line lies in a region of large densities, made physically inaccessible by the progressive slowing down of the dynamics on approaching the glass transition. Indeed, on increasing f, the patchy potential tends to a spherical square-well model with analogous range of interaction. For spherical potentials, it has been shown that the glass line—which provides the large-density limit of stability of the liquid state 65,66—intersects the coexistence line at a finite temperature and density.

The Wertheim predictions for the gas-liquid coexistence curve are compared to the results of Gibbs Monte Carlo simulations of the regular patches arrangement model. We find that the reduction of the number of patches is accompanied by an enlargement of the region of stability of the liquid phase in the (T, ρ) plane, confirming the scenario suggested in Ref. 7.

Both the Wertheim theory and the simulations show that in models of reduced valence, states with $u_0 \gg k_B T$ can be approached in equilibrium and reversibly. Thus, in the presence of patchy interactions, it becomes possible in a wide range of densities to cool down the system progressively via a sequence of equilibrium homogeneous states. This is not possible in systems composed of spherically interacting particles for which phase separation always destabilizes the formation of a homogeneous arrested system at low T. Exploring homogeneous states at low temperature opens the way for sampling thermodynamic states characterized by bonds with very long lifetime. When the bond lifetime becomes comparable to the experimental observation time, a dynamic arrest phenomenon at small packing fraction takes place. The

reduction of the valence thus makes it feasible to approach dynamic arrest continuously from equilibrium and to generate a state of matter as close as possible to an ideal gel.^{3,5} The relation between arrest in limited valence patchy colloidal particles and arrest in strong network forming molecular and atomic liquids have been recently discussed in Refs. 14 and 67–69.

Finally, we also study through GCMC simulations the location of the critical point for disordered arrangements of sites on the hard-sphere surface. Even in this case, we find that T_c and ρ_c moves toward the lower temperatures and densities on decreasing the number of the patches. This confirms that the maximum number of bonds per particle plays an important role in controlling the stability of the liquid phase. The fact that the shift with valence of the critical point toward the lower temperature and densities can be accomplished with either a geometric or random arrangement of patches could be particularly significant to experimentalists, since it indicates that ordered arrangements of patches are not absolutely necessary to achieve interesting assembly effects.

We observe that, even if the Wertheim theory is insensitive to the arrangement of the sticky sites, the theoretical predictions for the critical point location in the phase diagram are closer to the geometric case model rather than the random one, suggesting that the propagation of the connectivity is less efficient in the random patches case. We recall that the theory is based on the assumption of (i) independent bonds and (ii) the absence of closed loops of particles. Hence, the reduced connectivity of the random model at equal temperature and density could be related to (i) a reduction of bond formation possibilities, induced by a correlation between nearby sites, and/or to (ii) an increase in possibilities of ring structure formation, which disfavor the development of branched bonding patterns.

As a side remark, we add in Appendix B the demonstration that within the Wertheim theory, when particles interact only via bonds and no hard-core repulsion is present, the thermodynamic stability line (spinodal) coincides with the percolation line.

ACKNOWLEDGMENTS

We thank Jack F. Douglas and Julio Largo for fruitful and continuous discussions. We acknowledge support from MIUR-Prin and MCRTN-CT-2003-504712.

APPENDIX A: FREE ENERGY OF NONINTERACTING CLUSTERS

Here, we provide a physical insight of the Wertheim theory by discussing two equivalent alternative derivations of the Wertheim bond free energy. Both derivations assume the system of associating particles to be formally equivalent to a system of noninteracting clusters in thermodynamic equilibrium. For simplicity, we assume a de Broglie length $\Lambda = \sigma = 1$ in both derivations.

In the first derivation, we assume that the cluster size distribution is provided by the Flory–Stockmayer expressions [see Eq. (16)], i.e., that the system of N f-functional

associating particles aggregates in clusters characterized by the absence of closed bonding loops. Bonds are also assumed to be uncorrelated so that to each bond the same single-bond free energy \mathcal{F}_b is associated. In the absence of loops, the number of bonds in a cluster of size n is exactly (n-1), since each new bond adds one new particle. Hence, the bond free energy of the cluster is $(n-1)\mathcal{F}_b$. If clusters do not interact, the system free energy F can be written as sum of the idealgas free energy of each distinct bonding topology cluster type (accounting for the translational center of mass degrees of freedom) and a sum over the cluster bond free energies. Defining ρ_n^k as the number density of clusters with size n and with bonding topology k, one can write

$$\frac{\beta F}{V} = \sum_{n} \sum_{k} \rho_n^k [\ln \rho_n^k - 1] + \sum_{n} \sum_{k} \rho_n^k (n - 1) \beta \mathcal{F}_b. \tag{A1}$$

Here, V is the volume, $\beta \equiv 1/k_B T$ (with k_B the Boltzmann constant) and the sum on n runs over all the possible cluster sizes, from one (monomers) to infinity, while the sum over k includes all ω_n distinct bonding topology of clusters of size n. Since clusters with the same size but different bonding patterns are equiprobable, then $\rho_n^k \equiv \rho_n/\omega_n$ [see Eq. (16)]. Thus, Eq. (A1) becomes

$$\frac{\beta F}{V} = \sum_{n} \rho_n \left[\ln \frac{\rho_n}{\omega_n} - 1 \right] + \sum_{n} \rho_n (n-1) \beta \mathcal{F}_b. \tag{A2}$$

Substituting Eq. (16) in Eq. (A2) and summing over n, one obtains, for $p_b < (f-1)^{-1}$ (which expresses the condition that all clusters are finite³⁹), the following expression for the system free energy in terms of p_b and bond free energy:

$$\begin{split} \frac{\beta F}{V} &= \rho \ln \rho - \rho + \rho \ln (1 - p_b)^f \\ &- \frac{\rho f p_b}{2} \left[\ln \frac{\rho (1 - p_b)^2}{p_b} e^{-\beta \mathcal{F}_b} - 1 \right]. \end{split} \tag{A3}$$

Such expression can be seen as a high temperature contribution 40 ($\rho \ln \rho - \rho$) plus a remaining bonding term. The bonding free energy coincides with the Wertheim expression 28,29,40 [$\rho \ln (1-p_b)^f + \rho f p_b/2$] when the connection between p_b and \mathcal{F}_b is given by Eq. (3). This simple derivation can be also extended to binary mixtures.

An even simpler derivation has been suggested in Ref. 35 and it is here reported for completeness. Also, this derivation assumes that the system is an ideal gas of clusters and, hence, the product βPV is identical to the number of clusters N_c . The evaluation of N_c is straightforward for p_b values smaller than the percolation threshold p_b^p since, in the absence of closed bond loops, N_c is equal to the number of particles minus the number of bonds N_b . Calling $N_b^{\text{max}} = N_f/2$, the maximum number of possible bonds and noting that p_b is the ratio between N_b and N_b^{max} , one finds

$$N_c = N - N_b = N\left(1 - \frac{f}{2}p_b\right) \tag{A4}$$

and

$$\beta P = \rho \left(1 - \frac{f}{2} p_b \right). \tag{A5}$$

Since the system is in dynamic equilibrium, the particle chemical potential is independent of the cluster to which the particle belongs to. Hence, it is identical to the chemical potential μ of the monomer. The ideal-gas hypothesis implies that the activity of the monomer $z \equiv \exp(\beta \mu)$ is related to the monomer number density by $z = \rho_1 = \rho(1 - p_b)^f$. Hence, the system free energy density can be immediately written as

$$\beta F = \rho \beta \mu - \beta P = \rho \ln[\rho (1 - p_b)^f] - \rho \left(1 - \frac{f}{2} p_b\right), \quad (A6)$$

which coincides with the Wertheim expression when the reference system is the ideal gas.

We note in conclusion that the above relations are valid only before percolation. Indeed, the sums over n in Eq. (A2) as well as Eq. (A4) are valid only for $p_b < p_b^p$. Hence, the region of validity of the Wertheim theory should be strictly limited to nonpercolating states. Nevertheless, we observe that the theory works well even below the percolation threshold.^{7,38} In principle, it could be possible to extend the formalism to $p_b > p_b^p$ by accounting correctly for the p_b dependence of the number of clusters (which is always possible, analytically for small f and numerically above), but it is not clear how to handle the free energy contribution of the percolating cluster.

APPENDIX B: COINCIDENCE OF PERCOLATION AND SPINODAL LOCI

In this appendix, we examine the thermodynamic stability of a system composed of noninteracting clusters, described by the free energy of Eq. (A2). A stable system is

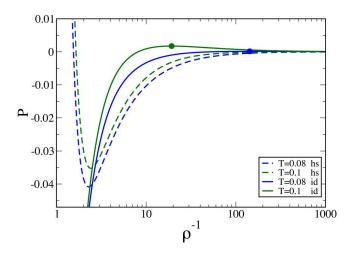


FIG. 6. (Color online) Equation of state for two different isothermes (T =0.08 and 0.1) in the pressure vs volume plane in the case of three functional particles. Solid lines (id) are related to the ideal system described by Eq. (A5). Note that in the high T limit Eq. (A5) reduces to the ideal gas equation of state ($\beta P/\rho$ =1). Points on solid lines indicate the maxima of the pressure respect to ρ^{-1} : the set of these points on varying T provides the spinodal line of the system. Dotted lines (hs) are related to a system in which bonding is accompanied by an hard-core repulsion: the bonding contribution is given by Eq. (13) in which the density dependence of the $g_{\rm HS}(r)$ [see Eq. (8)] is considered, while the hard-sphere contribution is given by Eq. (14).

characterized by a negative volume derivative of the pressure. The region of stability is delimited by the so-called spinodal line, defined as the locus of points such that $(\partial \beta P/\partial V)_T=0$. The volume derivative of the pressure, under the ideal gas approximation $g_{\rm HS}(r)=1$, is controlled only by the volume derivative of p_b [see Eq. (A5)]. Interestingly, it gives for the bond probability at the spinodal line p_b^s

$$p_b^s = \frac{1}{f - 1},\tag{B1}$$

i.e., the same condition that defines percolation. Hence, p_b^s = p_b^p . The system is thus mechanically stable only in the non-percolating region. In other words, in the ideal gas approximation, no dense stable states are possible and the system exists only in the gas phase. In the Wertheim theory, the existence of a liquid phase is generated by the significant increase of the pressure at low V introduced by the hardsphere reference contribution. Figure 6 provides an example of the effect of the hard-sphere contribution on the pressure for the case f=3.

We conclude noting that the absence of the hard-core repulsion appears to be essential in formally associating the percolation line with the spinodal line, providing an analytic simple example of the possibility of interpreting critical phenomena in terms of percolation. ^{51,70}

¹ V. Trappe and P. Sandkühler, Curr. Top. Colloid Interface Sci. 8, 494 (2004)

²L. Cipelletti and L. Ramos, J. Phys.: Condens. Matter 17, 253 (2005).

³E. Zaccarelli, J. Phys.: Condens. Matter **19**, 323101 (2007).

⁴F. Sciortino and P. Tartaglia, Adv. Phys. **54**, 471 (2005).

⁵F. Sciortino, S. Buldyrev, C. De Michele, N. Ghofraniha, E. La Nave, A. Moreno, S. Mossa, P. Tartaglia, and E. Zaccarelli, Comput. Phys. Commun. 169, 166 (2005).

⁶E. Zaccarelli, S. V. Buldyrev, E. La Nave, A. J. Moreno, I. Saika-Voivod, F. Sciortino, and P. Tartaglia, Phys. Rev. Lett. **94**, 218301 (2005).

⁷E. Bianchi, J. Largo, P. Tartaglia, E. Zaccarelli, and F. Sciortino, Phys. Rev. Lett. **97**, 168301 (2006).

⁸ A. W. Wilber, J. P. K. Doye, A. A. Louis, E. G. Noya, M. A. Miller, and P. Wong, J. Chem. Phys. **127**, 085106 (2007).

⁹J. P. K. Doye, A. A. Louis, I.-C. Lin, L. R. Allen, E. G. Noya, A. W. Wilber, H. C. Kok, and R. Lyus, Phys. Chem. Chem. Phys. **9**, 2197 (2007)

¹⁰E. G. Noya, C. Vega, J. P. K. Doye, and A. A. Louis, J. Chem. Phys. 127, 054501 (2007).

¹¹S. C. Glotzer and M. J. Solomon, Nat. Mater. 6, 557 (2007).

¹²Z. Zhang and S. C. Glotzer, Nano Lett. 4, 1407 (2004).

¹³ Z. Zhang, M. A. Horsch, M. H. Lamm, and S. C. Glotzer, Nano Lett. 3, 1341 (2003).

¹⁴ C. De Michele, S. Gabrielli, P. Tartaglia, and F. Sciortino, J. Phys. Chem. B 110, 8064 (2006).

¹⁵B. A. H. Huisman, P. G. Bolhuis, and A. Fasolino, e-print cond-mat/ 0711.4704.

¹⁶ V. N. Manoharan, M. T. Elsesser, and D. J. Pine, Science 301, 483 (2003).

¹⁷ G. Zhang, D. Wang, and H. Möhwald, Angew. Chem., Int. Ed. 44, 1 (2005).

¹⁸A. van Blaaderen, Nature (London) **439**, 545 (2006).

¹⁹ Y.-S. Cho, G.-R. Yi, J.-M. Lim, S.-H. Kim, V. N. Manoharan, D. J. Pine, and S.-M. Yang, J. Am. Chem. Soc. 127, 15968 (2005).

²⁰ S. C. Glotzer, M. J. Solomon, and N. A. Kotov, AIChE Symp. Ser. **50**, 2978 (2004).

²¹L. Leibler, Prog. Polym. Sci. **30**, 898 (2005).

²² J.-M. Lehn, Science **295**, 2400 (2002).

²³ J.-M. Lehn, Proc. Natl. Acad. Sci. U.S.A. **99**, 4763 (2002).

²⁴ A. Lomakin, N. Asherie, and G. Benedek, Proc. Natl. Acad. Sci. U.S.A. **96**, 9465 (1999).

- ²⁵R. P. Sear, J. Chem. Phys. **111**, 4800 (1999).
- ²⁶ H. Liu, S. K. Kumar, and F. Sciortino, J. Chem. Phys. **127**, 084902 (2007).
- ²⁷ J. J. McManus, A. Lomakin, M. Basan, A. Pande, O. Ogun, J. Pande, and G. B. Benedek, Proc. Natl. Acad. Sci. U.S.A. **104**, 16856 (2007).
- ²⁸ M. Wertheim, J. Stat. Phys. **35**, 19 (1984); **35**, 35 (1984).
- ²⁹ M. Wertheim, J. Stat. Phys. **42**, 459 (1986); **42**, 477 (1986).
- ³⁰ C. Mirkin, R. Letsinger, R. Mucic, and J. Storhoff, Nature (London) 382, 607 (1996).
- ³¹F. W. Starr and F. Sciortino, J. Phys.: Condens. Matter **18**, L347 (2006).
- ³² A. L. Hiddessen, S. D. Rotgers, D. A. Weitz, and D. A. Hammer, Langmuir **16**, 9744 (2000).
- ³³ A. L. Hiddessen, D. A. Weitz, and D. A. Hammer, Langmuir **20**, 71
- ³⁴G. Jackson, W. G. Chapman, and K. E. Gubbins, Mol. Phys. **65**, 1
- ³⁵G. Chapman, G. Jackson, and K. E. Gubbins, Mol. Phys. 65, 1057 (1982)
- ³⁶ A. Gil-Villegas, A. Galindo, P. J. Whitehead, S. J. Mills, G. Jackson, and A. N. Burgess, Chem. Phys. **106**, 4168 (1997).
- ³⁷ A. Galindo, A. Gil-Villegas, G. Jackson, and A. N. Burgess, J. Phys. Chem. **103**, 10272 (1999).
- ³⁸ E. Bianchi, P. Tartaglia, E. La Nave, and F. Sciortino, J. Phys. Chem. B 111, 11765 (2007).
- ³⁹ P. J. Flory, *Principles of Polymer Chemistry* (Cornell University Press, Ithaca and London, 1953).
- ⁴⁰ J. P. Hansen and I. R. McDonald, *Theory of Simple Liquids*, 3rd ed. (Academic, New York, 2006).
- ⁴¹ M. Wertheim, J. Chem. Phys. **85**, 2929 (1986).
- ⁴²I. Nezbeda and G. Iglesia-Silva, Mol. Phys. **69**, 767 (1990).
- ⁴³N. F. Carnahan and K. E. Starling, J. Chem. Phys. **51**, 635 (1969).
- ⁴⁴ F. Sciortino, E. Bianchi, J. F. Douglas, and P. Tartaglia, J. Chem. Phys. 126, 194903 (2007).
- ⁴⁵S. C. Greer, J. Phys. Chem. B **102**, 5413 (1998).
- ⁴⁶S. C. Greer, Adv. Chem. Phys. **94**, 261 (1996).
- ⁴⁷S. C. Greer, Annu. Rev. Phys. Chem. **53**, 173 (2002).
- ⁴⁸J. P. Wittmer, A. Milchev, and M. E. Cates, J. Chem. Phys. 109, 834

- (1998).
- ⁴⁹ J. Dudowicz, K. F. Freed, and J. F. Douglas, J. Chem. Phys. **111**, 7116 (1990)
- ⁵⁰ J. Dudowicz, K. F. Freed, and J. F. Douglas, J. Chem. Phys. **119**, 12645 (2003).
- ⁵¹ A. Coniglio and W. Klein, J. Phys. A **13**, 2775 (1980).
- ⁵²E. Zaccarelli, F. Sciortino, and P. Tartaglia, J. Chem. Phys. 127, 174501 (2007).
- ⁵³ A. Z. Panagiotopoulos, Mol. Phys. **61**, 813 (1987).
- ⁵⁴ A. M. Ferrenberg and R. H. Swendsen, *Phys. Rev. Lett.* **61**, 2635 (1988).
- ⁵⁵N. B. Wilding, J. Phys.: Condens. Matter **9**, 585 (1996).
- ⁵⁶ J. T. Kindt, J. Phys. Chem. B **106**, 8223 (2002).
- ⁵⁷G. Foffi and F. Sciortino, J. Phys. Chem. B **111**, 9702 (2007).
- ⁵⁸N. Kern and D. Frenkel, J. Chem. Phys. **118**, 9882 (2003).
- ⁵⁹M. Rubinstein and R. H. Colby, *Polymer Physics* (Oxford University Press, New York, 2003).
- ⁶⁰ A. Zilman, T. Tlusty, and S. A. Safran, J. Phys.: Condens. Matter 15, 57 (2003).
- ⁶¹E. B. Stukalin and K. F. Freed, J. Chem. Phys. **125**, 4905 (2006).
- ⁶² V. Workum and J. F. Douglas, Phys. Rev. E **73**, 031502 (2006).
- 63 C. M. Marques and M. E. Cates, J. Phys. II **1**, 489 (1991).
- ⁶⁴ Y. Rouault and A. Milchev, Europhys. Lett. **33**, 341 (1996).
- 65 P. Tartaglia, AIP Conf. Proc. 982, 295 (2008).
- ⁶⁶S. Sastry, Phys. Rev. Lett. **85**, 590 (2000).
- ⁶⁷C. De Michele, P. Tartaglia, and F. Sciortino, J. Chem. Phys. **125**, 204710 (2006).
- ⁶⁸ F. Sciortino, Eur. Phys. J. B,DOI: 10.11401/epjb/e2008-00034-0 (2008).
- ⁶⁹ E. Zaccarelli, I. Saika-Voivod, S. V. Buldyrev, A. J. Moreno, P. Tartaglia, and F. Sciortino, J. Chem. Phys. **124**, 124908 (2006).
- ⁷⁰ C. Padoa-Schioppa, F. Sciortino, and P. Tartaglia, Phys. Rev. E 57, 3797 (1998).
- ⁷¹Y. Duda, C. J. Segura, E. Vakarin, M. F. Holokova, and W. Chapman, J. Chem. Phys. **108**, 9168 (1998).
- ⁷²E. Varakin, Y. Duda, and M. F. Holokovo, J. Stat. Phys. **88**, 1333 (1997).
- ⁷³ R. Fantoni, G. Gazzillo, A. Giacometti, M. A. Miller, and G. Pastore, J. Chem. Phys. **90**, 611 (1997).
- ⁷⁴E. Varakin, Y. Duda, and M. F. Holokovo, Mol Phys. **90**, 611 (1997).